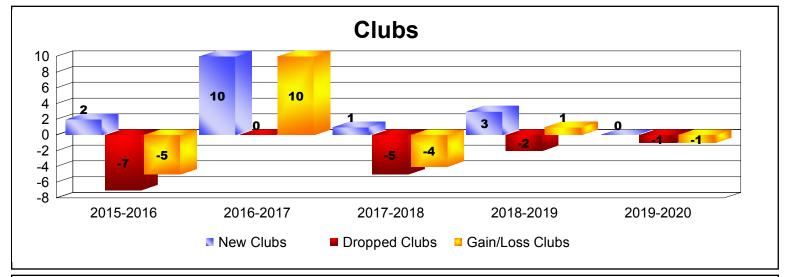
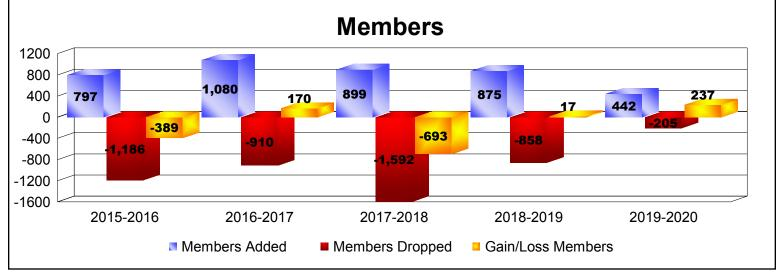
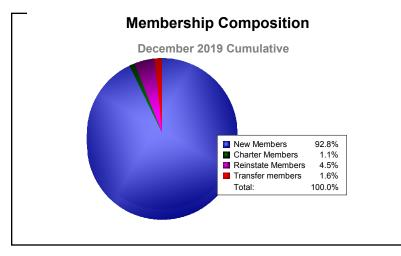
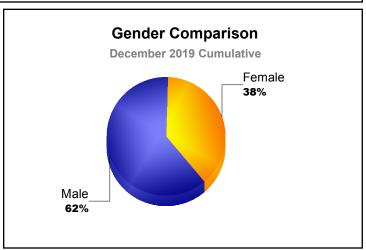
District 300A2 As of December 2019 Cumulative

Year	New Clubs	Dropped Clubs	Gain/ Loss Clubs	New Members	Charter Members	Reinstate Members	Transfer Members	Total Member Added	Total Members Dropped	Gain/ Loss Members
2015-2016	2	-7	-5	593	74	112	18	797	-1186	-389
2016-2017	10	0	10	674	331	61	14	1080	-910	170
2017-2018	1	-5	-4	718	61	102	18	899	-1592	-693
2018-2019	3	-2	1	641	125	76	33	875	-858	17
2019-2020	0	-1	-1	410	5	20	7	442	-205	237
Average	3	-3	0	607	119	74	18	819	-950	-132









MBR0065 Page 1 of 1 1/6/2020 4:32:56AM